

Georgia

Real Estate

Commission

Fiscal Year 2022

Annual Report



GEORGIA REAL ESTATE COMMISSION

Suite 1000 International Tower 229 Peachtree Street, N.E. Atlanta, Georgia 30303-1605 404-656-3916 Voice 404-656-0529 Fax Internet: <u>www.grcc.state.ga.us</u> Email: Idempsey@grcc.state.ga.us

MEMBERS

CINDY RAMPLEY Chair

JERRY WARSHAW Vice Chair

LEE DOLLAR STEVE GRAVES CEDRIC MATHENY BRENDA THOMPSON

STAFF

LYNN DEMPSEY Real Estate Commissioner

CRAIG COFFEE Deputy Real Estate Commissioner January 3, 2023

The Honorable Brian Kemp Governor, State of Georgia Georgia State Capitol Atlanta, Georgia 30334

Dear Governor Kemp,

Pursuant to the Official Code of Georgia Annotated §43-40-2 (g), I submit the Annual Report of the Georgia Real Estate Commission, ("the Commission," or the "Agency") for the fiscal year July 1, 2021, through June 30, 2022 ("FY 2022"). This report includes: (1) a summary of actions taken by the Commission; (2) a financial report of Income and Disbursements; (3) staff personnel; (4) the number of persons licensed by the Commission; and (5) steps taken in education and research to disseminate information so all licensees can be better informed to protect the public.

Since the Commission also provides administrative support for the Georgia Real Estate Appraisers Board (GREAB), I have included separate information concerning it though the budgets are combined.

FY 2022 ended with a real estate licensee population of 112,282. This is an increase of 5,073 licensees from FY 2021. FY 2022 ended with an appraiser population of 4,258. This is an increase of 44 appraisers from FY 2021. The licensee population increased in FY 2022 as the number of individuals becoming licensed increased and this offset the number of individuals choosing not to renew a license.

By law, <u>no general State tax revenues</u> may be used to support our Agency's operations. All funding comes from license fees together with retained revenue (reimbursed for disciplinary actions). Because of a large increase in the licensee population in FY 2022, the Agency returned a substantial surplus to the state.

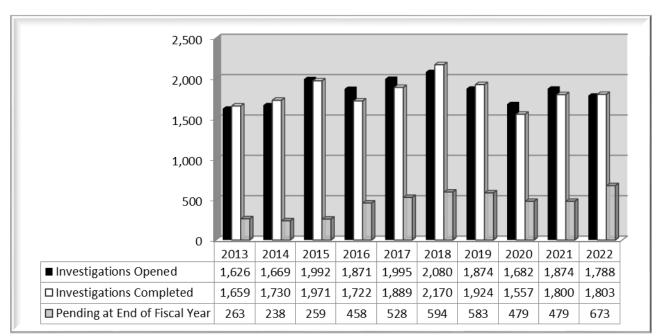
Sincerely,

Kample Cindy Rampley Chair

GEORGIA REAL ESTATE COMMISSION GEORGIA REAL ESTATE APPRAISERS BOARD FISCAL YEAR 2022 ANNUAL REPORT

TABLE OF CONTENTS

Agency Investigative Statistics by Fiscal Year	1
Agency Disciplinary Actions Imposed by Fiscal Year	
Fines and Disciplinary Costs Reimbursements Collected	
Agency Investigations Completed by Fiscal Year and Type	
Real Estate Licensees by Fiscal Year	
Real Estate License Renewals by Fiscal Year	
New Resident Real Estate Licenses Issued by Fiscal Year	
New Non-Resident Real Estate Licenses Issued by Fiscal Year	
Agency's Separate Budget Unit Status	5
Report of Revenue Collected and Amounts Expended During Fiscal Year 2022	6
Education, Research and Recovery Fund	7
Recovery Fund Contracts	
Organizational Chart	9
Strategic Plan	10
Results Based Budget Measures	
Appraisers by Fiscal Year	
Appraiser Disciplinary Actions Imposed by Fiscal Year	

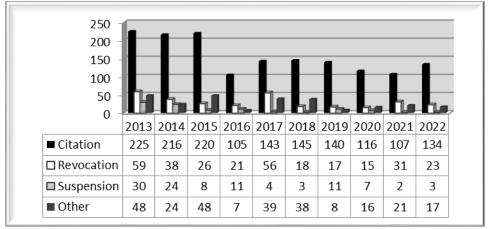


Agency Investigative Statistics by Fiscal Year (Includes Real Estate Commission and Appraisers Board Cases)

In addition to written Requests for Investigations, the Commission's staff answers a number of questions daily, including complaints and inquiries received from telephone or walk-in individuals. The staff resolves most of these informal matters rapidly to the satisfaction of the public. Many complaints involve contract disputes and require legal assistance. In those instances, the staff recommends that the complaining party seek legal counsel or consider pursuing the matter in court for appropriate action.

Agency Disciplinary Actions Imposed by Fiscal Year

(Includes Real Estate Commission and Appraisers Board Cases)



Page 1 of 13

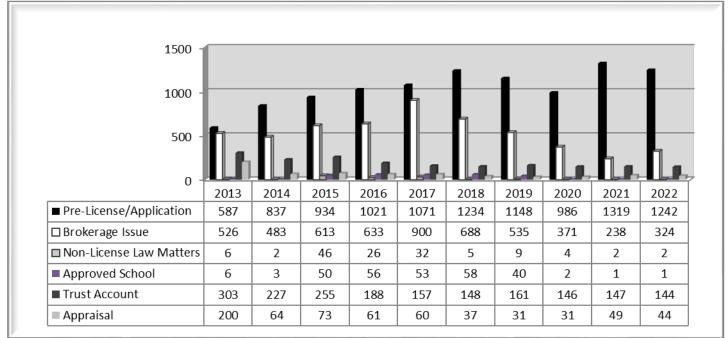
Disciplinary Actions include Citations (generally for less serious violations -134 in FY22) or Sanctions (for more serious violations -27 in FY22). The Commission also has an option to send "Letters of Findings" to licensees when an investigation reveals only technical license law violations that involve no harm to the public.

The Commission and Board uses Consent Orders to resolve contested cases. Where there is little dispute regarding the facts in a case and the parties agree on the sanction to be imposed, the Commission and Board use the Consent Order to save parties the time and the expense of a full, formal hearing before an Administrative Law Judge. Most cases are resolved without a formal hearing. Seven hearings were scheduled to be heard before an Administrative Law Judge in FY22 and six hearings were held.

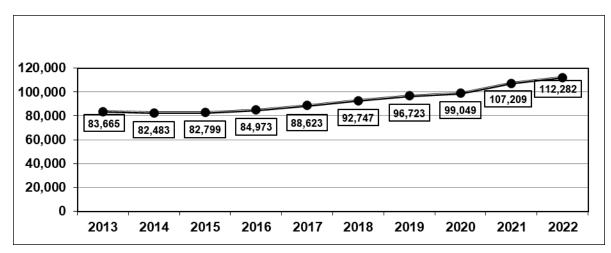
Fines and Disciplinary Costs Reimbursements Collected

GEORGIA REAL ESTATE COMMISSION & APPRAISERS BOARD							
	GREC GREAB AGENCY						
FINES	\$25,350	\$5,450	\$30,800				
DISCIPLINARY COSTS REIMBURSEMENTS	\$61,850	\$15,699	\$77,549				

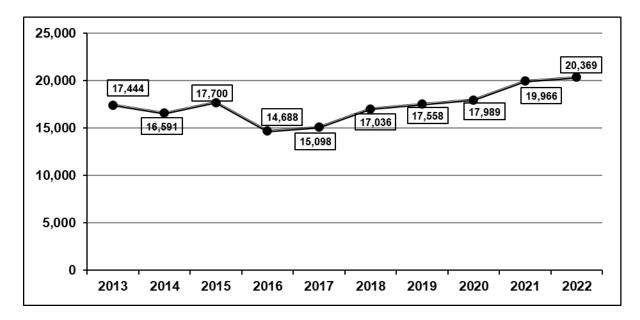
Agency Investigations Completed by Fiscal Year and Type (Includes Real Estate Commission and Appraisers Board Cases)

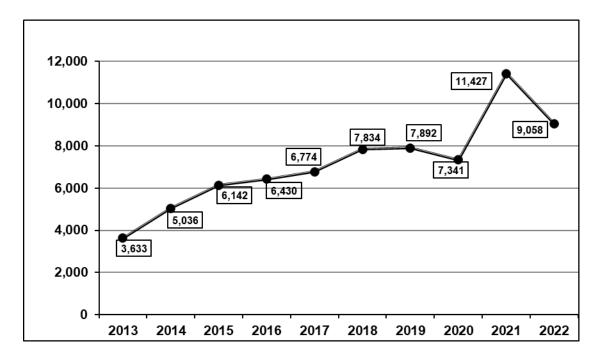


Real Estate Licensees by Fiscal Year



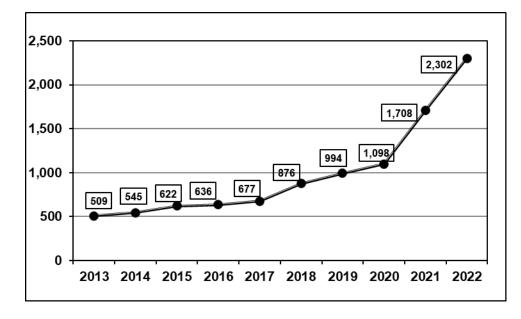
Real Estate License Renewals by Fiscal Year





New Resident Real Estate Licenses Issued by Fiscal Year

New Non-Resident Real Estate Licenses Issued by Fiscal Year



Agency's Separate Budget Unit Status

A 1977 court ruling and subsequently adopted state statutes require that the Commission's budget for direct and indirect costs approximately equal its revenue collections. Revenue collections are fees paid by licensees for both new licenses and the renewal of existing licenses. Direct costs include expenses for which the Commission directly pays; for example, salaries, rent, computer charges, administrative law courts and Special Assistant Attorney Generals (SAAGS) for legal work on disciplinary cases. Indirect costs include the Office of the Georgia Attorney General for additional legal work and the Georgia Secretary of State for Human Resources services. In past years, The Governor's Office of Planning and Budget (OPB) and the Legislative Budget Office (LBO) have instructed the Commission to base its proposed budget so that the State's appropriation to it equals approximately 85% of its income. The 15% difference retained by the State pays the indirect costs.

If the Commission's fee income significantly exceeds the State's appropriations to it, it must reduce fees charged to licensees. Conversely, if fee income falls significantly below the State's appropriations to it, the Commission must increase fees to licensees.

In 1990, the State of Georgia created the Georgia Real Estate Appraisers Board (GREAB). The Commission performs similar services for appraisers as it does for the real estate licensees. It regulates, educates and disciplines appraisers in the same manner as real estate licensees. The budget for the Commission includes the fee income and cost of the GREAB.

From the years 2000 through 2008, the fee income from real estate and appraiser licensees significantly exceeded the Agency's expenditures. This was due to a significant increase in new licensees. However, the licensee population started declining in 2008 and the decline continued until FY15, which showed a slight increase of 171 licensees. From FY16 to FY20 the licensee population increased by approximately 16,000 licensees or 3,500 per year.

In FY21, there was an increase of 8,160 licensees. In FY22 there was an increase of 5,073 licensees.

In addition to the amounts appropriated by the State each year to the Commission, the Commission is allowed by law to retain revenue collected from disciplined licensees to reimburse the Commission for its administrative, investigative, legal costs and expenses ("Retained Revenue").

Report of Revenues Collected and Amounts Expended by the GREC & GREAB for Amended FY 2022

Revenue

\$4,678,365	Revenue from Real Estate Licensees (New, Renewals, Reinstatements, Penalty Fees & <u>Recovery Fund</u>)
(-\$ 245,036)	Required Deposit into Recovery Fund derived from New Real Estate Licensees
\$ 450,504	Revenue from Appraiser Classifications and Appraisal Management Company's (New, Renewals, Reinstatements & Penalty Fees)
\$ 77,549	Retained Revenues (Cost Reimbursement from Real Estate and Appraiser Licensees for Disciplinary Actions) (Included carryover of \$0 from previous years)
\$4,961,382	Total Revenue of the GREC & GREAB

Expenditure (Note: Expenditures by the Commission are limited by law to funds appropriated from the State Legislature and Retained Revenues)

\$2,824,601	AFY 2022 State Appropriation
<u>\$ 77,549</u>	Retained Revenues (Included carryover of \$0 from previous years)
\$ 2,902,150	Total Amount Limited by Law for Spending by the GREC & GREAB
(-\$2,824,601)	Total Amount spent by the GREC & GREAB
\$ 77,549	Unspent Funds from Appropriated Funds and Retained Revenue
\$4,961,382	Total Revenue Collected by the GREC & GREAB
(<u>-\$2,902,150</u>)	Total Limited by Law for Spending by the GREC & GREAB
\$ 2,059,232	Excess Revenue collected from Real Estate and Appraiser Licensees over Appropriated Funds and Retained Revenue
\$ 77,549	Unspent Funds from Appropriated Funds and Retained Revenue
(<u>-\$ 450,000</u>)	Estimated Cost of Human Resource services provided by the Secretary of State and of legal services provided by the Attorney General (Attorney General - \$225,000) (Secretary of State - \$225,000)
\$ 1,686,781	Estimated Excess Revenue from Real Estate and Appraiser Licensees deposited into the State Treasury

Education, Research and Recovery Fund ("Recovery Fund")

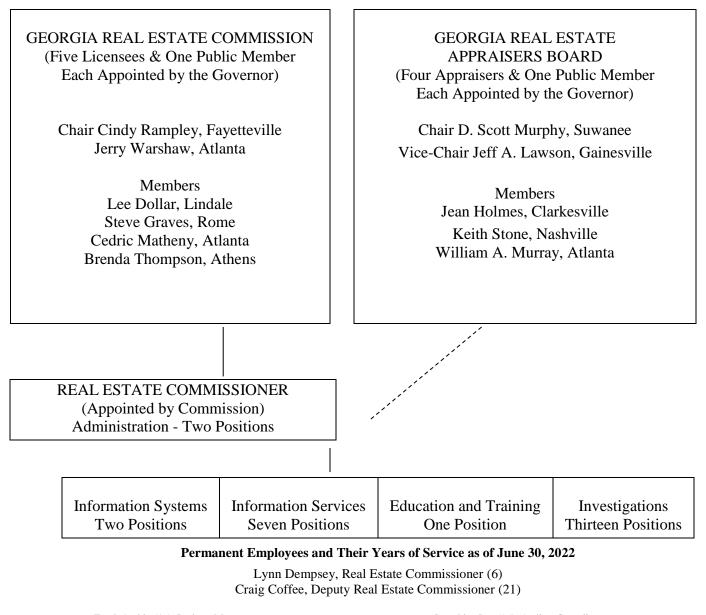
The Recovery Fund is funded from a one-time \$20.00 fee for each original real estate license issued and any interest earned in the fund. The Recovery Fund is used to reimburse non-licensees who have been harmed by a licensee but cannot recover from the licensee after obtaining a judgment against the licensee through the courts. The fund is also used to underwrite the cost of developing real estate courses, conducting real estate seminars, conducting real estate research projects, publishing and distributing real estate educational material, and for education research programs for the benefit of real estate licensees and the public. The Commission is required by law to keep a minimum balance of \$1,000,000.00 in the Recovery Fund. At the end of FY 2022, the Recovery Fund balance was \$2,171,095.

			Disbursements				Disbursements				
Fiscal Year	Inco	me		Judgments Paid & Collection CostsEducation & Research Contracts		Balance					
	Licensee Payments	Interest Earned	Number of Judgments	Amount	Number of Contracts Awarded	Amount					
1974-2008	\$4,666,449	\$2,566,024	133	\$801,288	225	\$3,838,064	\$2,593,121				
2009	\$95,200	\$29,720	0	\$0	10	\$348,900	\$2,493,271				
2010	\$96,238	\$6,498	0	\$0	10	\$324,491	\$2,276,422				
2011	\$74,940	\$3,916	0	\$0	10	\$325,617	\$2,029,661				
2012	\$73,520	\$3,205	0	\$0	11	\$357,411	\$1,748,975				
2013	\$83,560	\$3,374	0	\$0	10	\$310,813	\$1,525,096				
2014	\$112,660	\$4,182	0	\$0	8	\$150,866	\$1,491,072				
2015	\$133,380	\$3,046	1	\$7,932	7	\$93,423	\$1,526,143				
2016	\$150,820	\$5,592	0	\$0	7	\$118.957	\$1,563,598				
2017	\$167,000	\$5,827	0	\$0	7	\$118,858	\$1,617,567				
2018	\$169,613	\$5,977	0	\$0	6	\$117,057	\$1,676,100				
2019	\$202,700	\$7,350	1	\$25,000	6	\$125,798	\$1,735,352				
2020	\$183,548	\$6,410	0	0	5	\$97,090	\$1,828,220				
2021	\$268,125	\$7,018	0	0	6	\$89,332	\$2,007,229				
2022	\$245,036	\$6,802	1	\$25,000	6	\$62,972	\$2,171,095				

Recovery Fund Contracts FY 2022

Online CE		Classroom CE		Publications		Training	
Brokerage	\$9,800	Common Violations	\$16,000	Electronic Newsletter	\$9,600	School Meeting	\$29,582
Trust Accounts	\$9,800	Brokerage & Trust Accounts	\$21,394			GAR Scholarship Foundation	\$30,000
Common Violations	\$9,800						

Organizational Chart



Frank Ambio (16), Projects Manager Deborah Dupree (36), Administrative Clerk Tia Griffin-Barnes (15), Investigative Assistant Benjamin Gardner (3), Information Specialist Cindy Jones Hart (2), Information Specialist Teresa Holder (24), Director of Information Systems Felicia Hubbard (27), Information Services Manager Letitia Jackson (10), Investigations Area Supervisor Ken Johnson (7), Education Advisor Jennifer Jones (16), Administrative Clerk Josephine Lee (15), Auditor Compliance Shin Shin Liu (21), Network Specialist Shonda Mason (23), Investigations Area Supervisor Jazmine McRae (4), Investigator Anisha Perry (1), Information Specialist Teresa Powell (1), Information Specialist Chantel Smith (2), Information Specialist Jon Snelling (10), Investigator Kimberley Wimby (22), Compliance Investigator Vacant Positions (2)

Page 9 of 13

Strategic Plan

The Agency's Mission

The mission of the Georgia Real Estate Commission and the Georgia Real Estate Appraisers Board is to ensure professional competency among real estate licensees and appraisers and to promote a fair and honest market environment for them, their customers and clients, and the citizens of Georgia.

The Agency's Vision

For the public to encounter educated, knowledgeable, and ethical professionals and for those professionals to be able to obtain license renewals in an expeditious manner.

Core Values

To protect the public in maintaining a fair and honest market for real estate transactions in Georgia.

State Goal (s) Agency Goal (s)		Measurable	Strategy		
		Objective (s)			
Reform State Government Expand public-partnerships and leverage technology to best utilize limited state resources	G1- Completion of a SQL based Licensing Database by FY22. The project is 90% completed and has 1 remaining module.	M1) We began "Investigations" (Module 10) in March 2020 at a cost of \$67,000. Due to the challenges of the Covid-19 pandemic on agency operations we plan for this to be completed in FY22. Baseline (X) 9 Target (Y) 10	S1) The Agency's Information Technology (IT) Department will work with a private vendor to begin the "Investigations" module in FY20 and complete in FY22. This project is on target to be completed by the end of FY22.		
Reform State Government Expand public-partnerships and leverage technology to best utilize limited state resources	G2 - Applicants for licensure will be able to submit original license applications through an online portal accessed through our website. The processing and storage of the applications will be paperless.	M1) Over the next 2 fiscal years, design and launch an online portal to use to process original license applications. (FY22-FY23) Year one we will implement appraiser license applications. Year two we will implement real estate license applications. Baseline (X) 1 Target (Y) 2	S1) The Agency's Project Manager and the Information Technology (IT) Department will work with a private vendor, available through a state contract, to develop the online portal.		
Reform State Government Improve agency call centers and similar constituent services to be courteous and helpful	G3 - Citizens will interact with friendly, professional, and knowledgeable Call Center personnel that are known as Information Specialists.	M1) Reduce the Abandonment Rate for the Call Center from 20% to 7% over the next 3 Fiscal Years (FY20 -FY22). We have reduced the abandonment rate from an FY20 monthly average of 20% to an FY21 monthly average of 10%. This is due to both proper staffing level of Call Center agents and a redesigned website that is easier to navigate eliminating the need to call. Baseline (X) 10 Target (Y) 7	S1) The Agency's Information Services Manager will work with the Governor's staff who manage the 1800GA Call Center, to improve our call center's performance metrics.		

FY22 Strategic Plan

Page 10 of 13

Results Based Budget Measures

.

SECTION 1: PROGRAM RESULTS AND MEASURES

1.1.	Agency Name:	Georgia Real Estate Commission Georgia Real Estate Appraisers Board
1.2.	Program Name:	Regulation, through licensing, education, and disciplining of real estate licensees and real estate appraisers.
1.3.	Program Purpose:	To protect the public and other licensees by regulating real estate licensees and real estate appraisers.

SECTION 2: PROGRAM GOALS DESIRED RESULTS AND RESULTS MEASURES

- **2.1 Goal 1:** Real estate licensees and real estate appraisers will be qualified and provide competent service.
- **2.2 Desired Result 1.a:** Conducting investigations of the activities of licensees ensures professional competence and promotes a fair and honest market environment

Actual Results 1.a Number of Agency Investigations Completed in a Fiscal Year					
FY 2018	FY 2019	FY 2020	FY 2021	FY 2022	
2,170	1,924	1,557	1,800	1,803	

Page 11 of 13

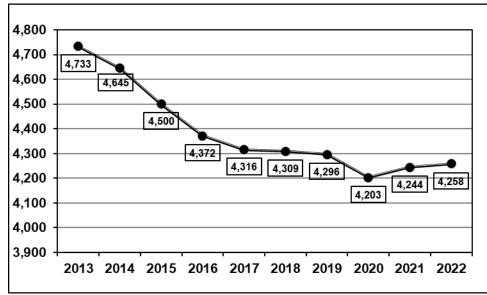
Desired Result 1.b: Georgia's passing rates on the qualifying examinations to be within 5 points of the average passing rates of other states giving the same examinations; thereby ensuring that persons successfully passing the exam are minimally qualified to practice real estate brokerage activities.

FY	FY	FY	FY	FY
2018	2019	2020	2021	2022
1%	3%	4%	5%	4%
above	above	above	above	above

Goal 2: Staff will process all applications submitted to the agency within five business days or less.

Actual Results 2	FY	FY	FY	FY	FY
Service Provided	2018	2019	2020	2021	2022
All completed applications will be processed by the staff within five business days of receipt.	97%	96%	95%	90%	93%

Georgia Real Estate Appraisers Board



Appraisers by Fiscal Year

GREAB Disciplinary Actions Imposed by Fiscal Year

